Easy, Tough, Toughest

RULES: Practical Shooting Handbook, Latest Edition

COURSE DESIGNER: Jeff Maass L-1192

START POSITION: Standing in Box facing downrange, hands relaxed at sides.

STAGE PROCEDURE

On signal, engage each target of any target group, perform a mandatory reload, engage each target of a second target group, perform a second mandatory reload, and engage each target of the remaining target group. Shooter may return to a target group after the second mandatory reload.

SCORING

SCORING: Coms tock, 24 rounds, 120 points

TARGETS: 12 Classic

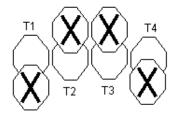
SCORED HITS: Best 2 per target

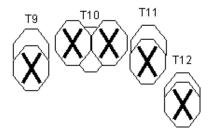
START-STOP: Audible - Last shot

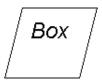
PENALTIES: Procedural. -10

No-shoot hit. -10

Miss. -10





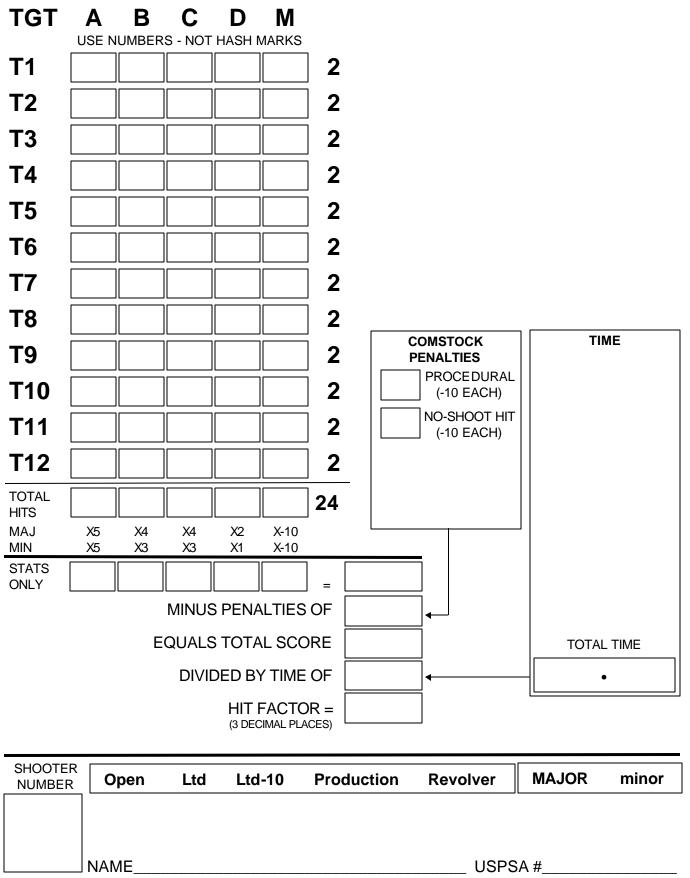


SETUP NOTES: Left target group has half or more of the A-zone of each target exposed. The right target group has one-quarter or less of the A-zone of each target exposed. The center target group is fully exposed, and located no further than 12 feet from the Box.

RO NOTES:

JAM001005a

Easy, Tough, Toughest



(Please enter your name and USPSA # on each scoresheet!)